ACCESS CONTROL

3090

12

34

56 78

90 *#

0

0

Adame





eForce-150 Keyless Entry

Features:

- Surface mounted with concealed fasteners
- Field selectable handing
- Free-wheeling lever with clutch to prevent vandalism
- Mortise cylinder control (1" to 1-1/2" range with AR/MS cam)
- Die cast housing and lever
- ▼ UV stable keypad material
- Full outdoor rating temperature range from -31°F to 151°F (-35°C to 66°C)
- Powered by 4 AA alkaline batteries

V Handle

Clutch-protected cast zinc alloy, finished to match housing.

Compatible Locking Devices

The eForce-150 retrofits to Adams Rite MS Series Deadbolts, 4500, 4700, 4900, Deadlatches and 8000 Series Exit Devices in 31/32" backsets and greater.



🔻 Housing

The sleek-looking eForce-150 (model #3090) measures 1-3/4" wide x 15-3/8" high, with Satin Chrome (626) and Powdercoat Dark Bronze (121) finishes.

Function

The eForce-150 is a new battery-operated keypad control for Adams Rite deabolts, deadlatches and exit devices that are compatible with aluminum stile, steel and wood door applications. The device can accommodate up to 150 users, (including master, supervisor and emergency users) plus two one-time codes. The eForce-150 can operate in three modes: Standard, Passage and Lockout. All programming is accomplished via the keypad. Device operation is confirmed by both a visual LED light indicator and an audible sound generated by a piezo horn.

Operation

In the standard mode of operation, a programmed 2 to 7 digit character followed by star (*) key, allows for one entry. Hold open time is adjustable from 1 to 9 seconds. Mechanical key override via mortise cylinder (by others).

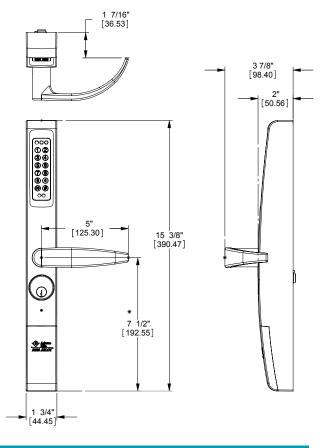


3090 eForce-150 Keyless Entry

DIMENSIONS

INCHES

[MILLIMETERS] Nominal, subject to tolerance extremes.



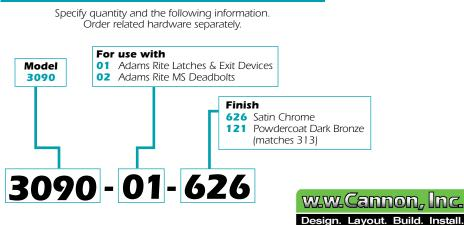
OPTIONS

626 – Satin Chrome and 121 – Powedercoat Dark Bronze finish.

STANDARD PACKAGE

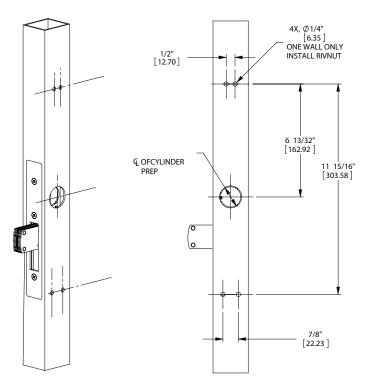
Individually boxed with installation instructions, owner's manual and mounting hardware for metal door applications from 1-3/4" to 2-1/4" thick. Shipping weight approximately 5.5 lbs.

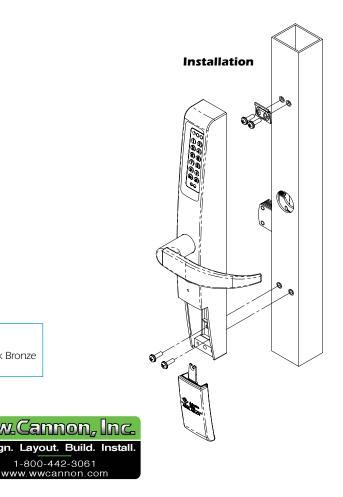
HOW TO ORDER



INSTALLATION

Stile Preparation





Copyright © 2009, Adams Rite Manufacturing Co., an ASSA ABLOY Group company. All rights reserved. Reproduction in whole or in part without the express written permission of Adams Rite Manufacturing Co. is prohibited.